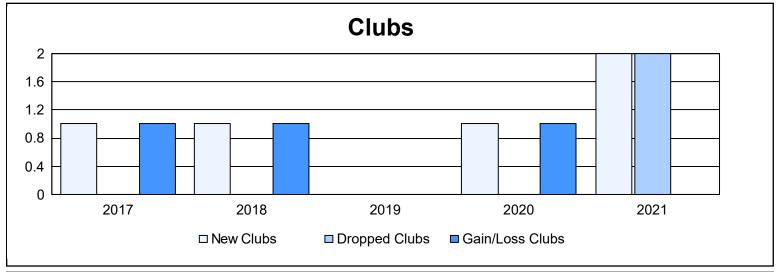
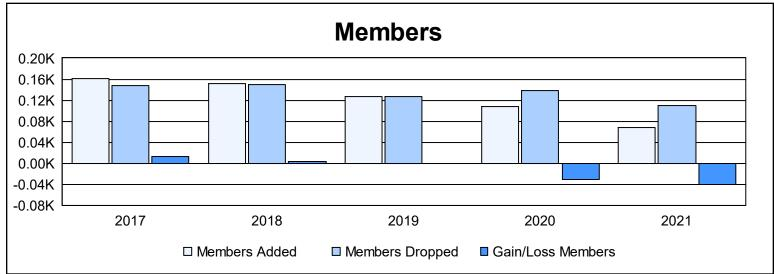
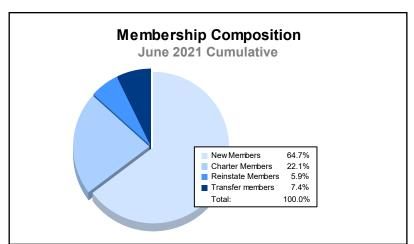
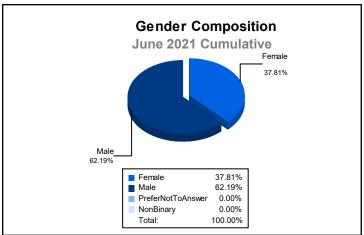
District A 12 As of June 2021 Cumulative

Year	New Clubs	Dropped Clubs	Gain/ Loss Clubs	New Members	Charter Members	Reinstate Members	Transfer Members	Total Member Added	Total Members Dropped	Gain/ Loss Members
2016-2017	1	0	1	128	20	3	10	161	148	13
2017-2018	1	0	1	111	24	1	16	152	149	3
2018-2019	0	0	0	112	0	7	7	126	126	0
2019-2020	1	0	1	60	35	3	10	108	138	-30
2020-2021	2	2	0	44	15	4	5	68	109	-41
Average	1	0	1	91	19	4	10	123	134	-11









MBR0065 Page 2 of 2 11/15/2021 2:31:49AM